

Finger Joystick Series 826



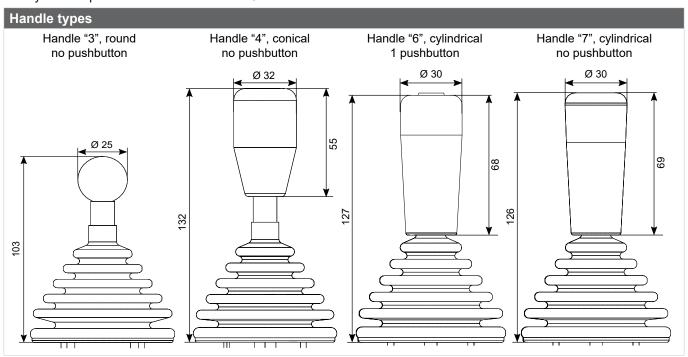
- Outstanding quality of mechanics and sensors
- 1 to 2 axes
- For demanding applications
- Conductive plastic potentiometers or hall sensors on the outside of the housing
- Various configuration options for switches, latching positions, etc.
- Protection class up to IP65 above panel on request
- Optionally redundant (dual-ganged potentiometers)
- Optionally with current (only for Hall sensors) or USB interface

The 826 series joysticks are ideal for demanding applications with up to two axes, where quality, durability and reliability are paramount and the sensor technology has to meet special requirements.

The mechanically separate shafts for the two axes allow special adaptations to be made: For example, detent points can be realized and a friction brake can be installed. In addition, up to 6 microswitches can be mounted on the outside of the housing.

Technical Data Joystick	
Angle of Movement X+Y Axis	±30° to ±35°
Return to Center Accuracy X+Y Axis	±1°
Operating Force X+Y Axis	3 to 15 N
Lifetime	typ. 5 million cycles
Vibration 10 bis 55 Hz, 1 min.	10 G (MIL-STD-202F-204)*
Shock	30 G (MIL-STD-202F-213)*
Protection Grade (above panel)	IP54, IP65 if sealed mounting plate is selected (option "MIP")
Operating Temperature	-20°C to +65°C
Weight	ca. 350 g*
Panel Thickness	max. 3.2 mm

^{*} only valid for potentiometer version without USB





Finger Joystick Series 826

Please contact us for information regarding stock articles, delivery times and minimum order quantities.

Order Code										
Description	Selection: standard=black/bold, possible options=grey/italics									
Series	826									
Axes: 1 Axis 2 Axes 2 Axes with pushbutton 1 Axis with pushbutton		1 2 3 6								
Sealing: Rubber boot			5							
Return Mechanism: Spring return No spring return Friction clutch, with detent in center position Friction clutch, w/o detent				1 2 5 6						
Handle versions: Ball-Tip, Ø25 mm Cylindrical handle, with pushbutton, Ø30 mm Cylindrical handle, without pushbutton, Ø30 mm Conical handle, Ø32 mm					3 6 7 4					
Trim function: w/o trim with trim function ⁽¹⁾						1				
Sensor type/output interface: Potentiometer type F / unwired, output 0 to 100 % Potentiometer type F / USB HID-compliant game core Potentiometer type F / USB HID-compliant mouse en Hall sensors, voltage output 0.5 to 4.5 V, supply 5 VE Hall sensors, voltage output 0 to 5 V, supply 24 VDC Hall sensors, current output 4 to 20 mA, supply 24 V	ntroller nulation DC / unwire / unwired						4 5 6 H H2405 H2442			
Limiter: Round Square Single axis Y X-/Y-Axis plus, "+"								0 1 8 9		
Micro switches: none Common center detect switch X-/Y-Axis (3) Separate center detect switches (for 2 axes) Switches ON @ ±3°, X-/Y-Axis Switches ON @ ±3°, center detect, X-/Y-Axis Switches ON @ ±5°, 1 or 2 axes Switches ON @ ±5°, center detect, X-/Y-Axis									0 1 2 4 5 6 7	
Additional options: Mounting plate Mounting plate sealed to IP65 (glued rubber boot) Potentiometer with center tap (4)										M MIP CT

⁽¹⁾ Only possible if potentiometers are selected as sensors

For higher quantities or on-going demand, additional options are available

For example:

- Specific configuration of the two axes
- Combinations of micro switches
- Customer-specific cable and handles

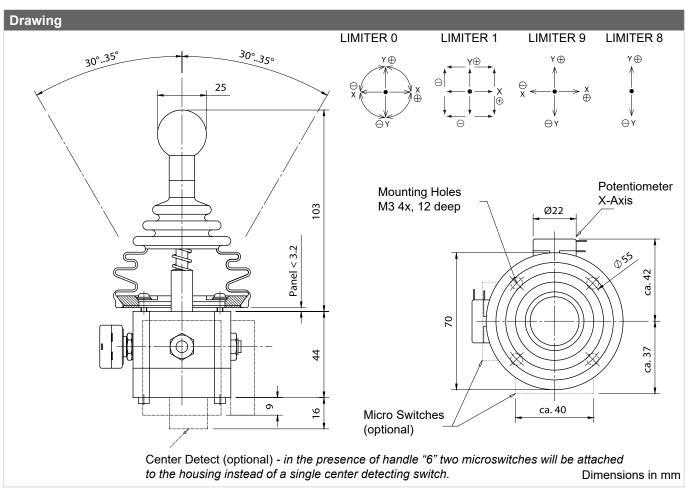
⁽²⁾ The output must be connected with a load resistance of 500 Ohm

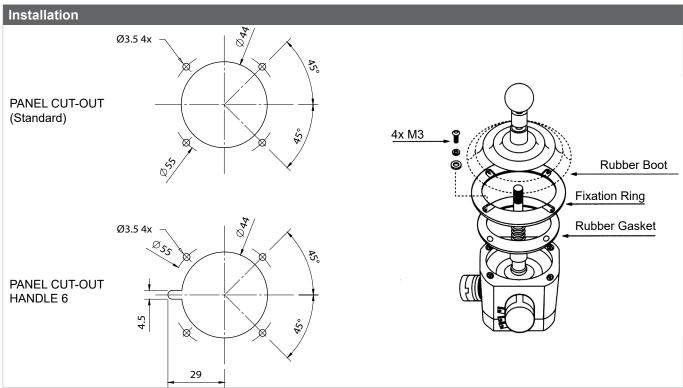
⁽³⁾ Code also applies to 1-axis variant

⁽⁴⁾ Not available for versions with current output, USB



Finger Joystick Series 826







Finger Joystick Series 826

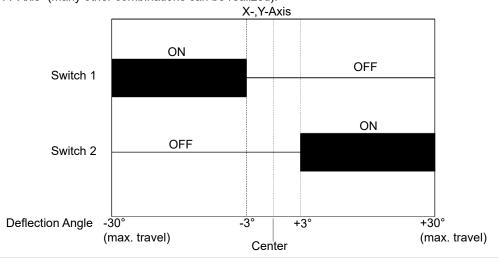
Pushbutton & Micro Switches

The 826 series joysticks offer the option of integrating microswitches for deflection-dependent switch actuation. Three different angles can be defined per axis, e.g. one switch to detect the centre position of the joystick handle plus one switch each at +10° and -10°. Due to the large number of different combinations we cannot give a complete list of order codes. We recommend that you contact us personally to determine the optimum solution for your needs.

Technical Data	Pushbutton (handle 6)	Micro Switch	Center Detect
Voltage / Current (max.)	50 VAC / 6 A	50 VAC / 5 A	30 VDC / 100 mA
Lifetime (typ.)	25000	200000	100000

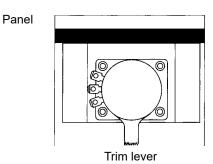
SCHEME (Standard) of deflection-dependent switch actuation

e.g. "Switches ON @ ±3°, X-/Y-Axis" (many other combinations can be realized).



Trim Option "3"

Using the Trim function, potentiometers can repeatedly be adjusted ("trimmed") to an individual zero position.

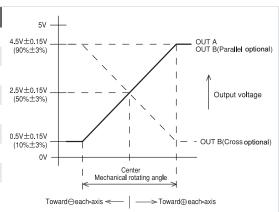


Technical Data Potentiometer Type	F	
Technology	Conductive plastic	
Nominal Total Resistance	10 kOhm	
Resistance Tolerance	±15%	1
Independent Linearity	±3%	2 ° 2
Power Rating @ 40°C	0.15 W	—
Effective Electrical Angle of Rotation	60°	X-Axis: +X
max. Wiper Current	1 mA	Y-Axis: +Y



Finger Joystick Series 826

Technical data Hall sensor option H0505					
Supply voltage	5 VDC ±10%				
Current consumption	ca. 6 mA				
Output signal	0.5 to 4.5 V				
Load resistance	> 10 kOhm				
Independent linearity	±3%				
Temperature drift output	< ±2,5% U _{Out} *FS				
Temperature drift center pos.	< 0,5% U _{Out} *FS				
Insulation voltage	1 Minute at 250 VAC				
Insulation resistance	> 100 MOhms at 250 VAC				



Technical data Hall sensor option H2405				
Supply voltage	$24.0 \pm 0.5 \text{ V}$			
Current consumption	ca. 16 mA			
Output signal	0 to 5 V			
Electrical connection	Lead wires 0.18 m, black=GND, red = VSUP, white=OUT			
Load resistance	≥ 10 kOhm			
Independent linearity	±3%			
Insulation voltage	±8 kV (contact), ±16 kV (air) (IEC 61000-4-2)			
Insulation resistance	> 1000 MOhm at 500 VDC			

Technical data Hall sensor option H2442				
Supply voltage	24.0 ± 0.5 V			
Output signal	4 to 20 mA			
Load resistance	≤ 500 Ohm			
Independent linearity	±3%			
Insulation voltage	±8 kV (Kontakt), ±16 kV (Luft) (IEC 61000-4-2)			
Insulation resistance	> 1000 MOhm at 500 VDC			

Limiters							
	Square	- Option	"1"	↓	1-axis "Y"	- Option	"8"
	Round	- Option	"0"		X/Y Plus "+"	- Option	"9"





Finger Joystick Series 826

USB specifications (sensor/output options 5 and 6)

Supply voltage 5 V (via USB type A connector)

USB version: 2.0

Operating systems: Windows 7, Windows 8.1, Windows 10, Linux depending on kernel configuration

Cable (included) USB cable (length approx. 198 cm) with USB type A plug

Attached to the joystick body is the PCB for the USB interface. There is no IP protection for the PCB. Power is supplied to the joystick via the interface cable. Most Windows and Linux versions recognize the device without additional drivers.

There are two different configurations of the joystick available according to the datasheet:

USB HID-compliant game controller (option 5)

The device identifies itself on the USB bus as a USB 2.0 HID-compliant game controller, i.e. as a joystick. The axis resolution is 10 bits.

USB HID-compliant mouse emulation (USB joystick as a mouse replacement, option 6)

Optionally, the joystick can also be operated as a mouse replacement. In this case, the device identifies itself on the USB bus as a USB 2.0 HID-compliant mouse. The X and Y axes are converted in the movement of the mouse pointer on the screen. Button 1 is a left mouse button, button 2 as right mouse button. Linux is not supported.

MEGATRON Elektronik GmbH & Co. KG • Hermann-Oberth-Strasse 7 • 85640 Putzbrunn / Munich Tel.: +49 89 46094-0 • www.megatron.de • info@megatron.de

Specifications are subject to change without notice

Date: 06.11.2023 Page: 6 von 6